Technical sheet:

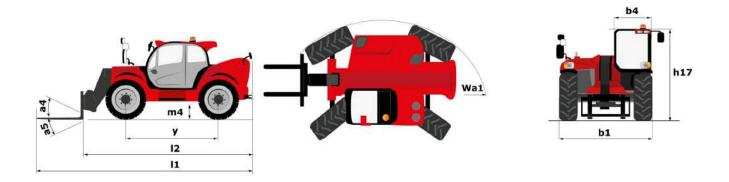
## **MHT 10200 ST5**





Capacities	Metric		
Max. capacity	Metric 19999 kg		
Load centre of gravity	c 600 mm		
Max. lifting height		9.70 m	
Max. outreach	r1 5.40 m		
Weight and dimensions	11 J.40 III		
Overall length	l1 7.90 m		
Unladen weight (with forks) Ground clearance	20050 Kg	26850 kg	
Wheelbase	y 3.75 mm		
Length to face of forks	12 6.70 m		
Overall width	b1 2.52 m		
Overall height	h17 2.97 m		
Overall cab width	b4 0.95 m		
Tilt-down angle	a5 105 °		
Tilt-up angle	a4 12 °		
External tuming radius (over tyres)	Wa1 5.75 m		
Forks length / width / section	I / e / s 1200 mm x 200 mr	m / 80 mm	
Frame levelling corrector	a9 10 °		
Wheels			
Standard tyres	16.00 R25	16.00 R25	
Number of front wheels / rear wheels	2/2		
Drive wheels (front / rear)	2/2		
Steering mode	2 wheel steer, 4 wheel s	2 wheel steer, 4 wheel steer, Crab mode	
Engine			
Engine brand	Yanmar		
Engine norm	Stage V / Tier 4		
Engine model	4TN107FTT-6SMU2		
Number of cylinders / Capacity of cylinders	4 - 4567 cm³		
I.C. Engine power rating / Power (kW)	211 Hp / 155 kW		
Max. torque / Engine rotation	805 Nm@1500 rpm		
Engine cooling system	Water		
Number of batteries	2		
Battery / Batteries capacity	12 V / 120 Ah		
Transmission			
Transmission type	Hydrostatic		
Number of gears (forward / reverse)	2/2		
Max. travel speed	25 km/h		
Parking brake		Automatic negative parking brake	
Service brake		Oil-immersed multi-discs braking on front & rear axles	
Hydraulics	SSocu mutu dises blukii	a roa. unice	
Hydraulic pump type	I nad sensing	numn	
Hydraulic flow - Pressure	-	Load sensing pump 275 I/min - 350 bar	
Tank capacities			
Engine oil	131		
Hydraulic oil			
•	290		
Fuel tank	3151		
Diesel Exhaust fluid (AdBlue® type)	241		
Miscellaneous			
Safety cab homologation	ROPS - FOPS cab (level 2)		
Controls	JSM		

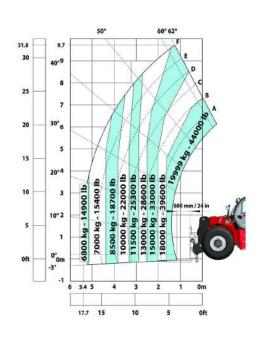
## MHT 10200 ST5 - Dimensional drawing

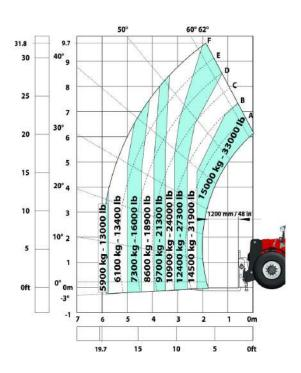


MHT 10200 ST5 - Load chart

Machine on tyres with forks LC 600 mm Metric


Machine on tyres with forks LC 1200 mm Metric

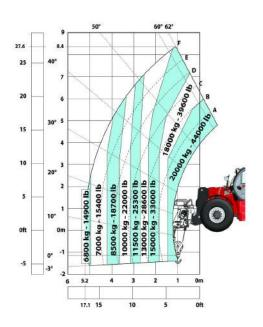




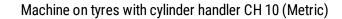
Machine on tyres with 3-hook jib 20000 kg (Metric)


Machine on tyres with winch 20000 kg (Metric)

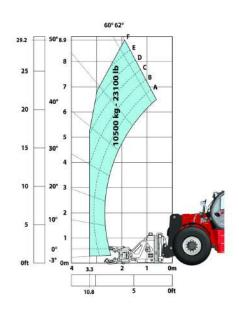




Machine on tyres with tyre handler TH 57 (Metric)











Siège Social 430 rue de l'Aubinière - 44150 Ancenis Cedex - France Tel: +33(0)2 40 09 10 11 - Fax: +33 (0)2 40 09 10 97 www.manitou.com



This brochure describes versions and configuration options for Manitou products which may be fitted with different equipment. The equipment described in this brochure may be standard, optional or not available depending on version. Manitou reserves the right to change the specifications shown and described at any time and without prior warning. The manufacturer is not liable for the specifications given. For more information, contact your Manitou dealer. Non-contractual document. Product descriptions may differ from actual products. List of specifications is not comprehensive. The logos and visual identity of the company are the property of Manitou and may not be used without authorisation. All rights reserved. The photos and diagrams contained in thisbrochure are provided for information only.

MANITOU BF SA - Limited company with board of directors - Share capital: 39,668,399 euros - 857 802 508 RCS Nantes