Technical sheet :

# MRT 1845 115

VISION

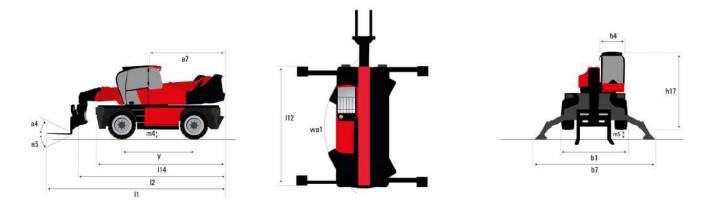




	MRT 1845 115 - Created on January 4, 2022 at 10.40.10 .
Capacities	Metric
Max. capacity	4500 kg
Max. lifting height	18 m
Max. outreach	r1 15.20 m
Weight and dimensions	
Overall width	b1 2.45 m
Overall height	h17 3.04 m
Overall cab width	b4 0.96 m
Ground clearance	m4 0.37 mm
Wheelbase	y 2.43 mm
Tilt-up angle	a4 10 °
Tilt-down angle	a5 107 °
Turret rotation / rotation (Max.)	400 ° or 360 °
Overall weight	14100 kg
Forks length / width / section	I / e / s 1200 mm x 125 mm x 50 mm
Wheels	
Standard tyres	405/70-20
Drive wheels (front / rear)	2/2
Steering mode	2 wheel steer, 4 wheel steer, Crab mode
Stabilisers	
Stabs Type	Wing Type
Controls with stabs	Stabs Commands Individual or Simultaneou
Engine	
Engine brand	Deutz
Engine norm	Stage V / Tier 4
Engine model	TCD 3.6 L4
I.C. Engine power rating / Power (kW)	110 3.0 L4 116 Hp / 85 kW
Max. torque / Engine rotation (min)	460 Nm @ 1600 rpm
Number of cylinders - Capacity of cylinders	4 - 3620 cm³ Water cooled
Engine cooling system	
Number of batteries / Battery / Batteries capacity	2 x 12 V / 120 Ah
Battery starting current	(EN)850 A
Transmission	
Transmission type	Hydrostatic
Number of gears (forward / reverse)	22
Max. travel speed	40 km/h
Parking brake	Automatic negative parking brake
Service brake	Oil-immersed multi-discs braking on front & rear
Hydraulics	
Hydraulic pump type	Load sensing pump
Hydraulic flow	116 l/min
Hydraulic Pressure	275 bar
Tank capacities	
Engine oil	111
Hydraulic oil	1441
Fuel tank	130
Diesel Exhaust fluid (AdBlue® type)	111
Miscellaneous	
Steering wheels (front / rear)	2/2
Controls	2 Joysticks
Safety cab homologation	ROPS - FOPS cab (level 2)
Attachment recognition system (F-Reco)	Standard

Attachment recognition system (E-Reco)


Standard



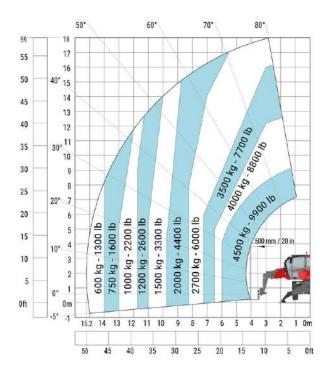
Other data		Metric
Overall length (with forks)	11	7.26 m
Length to face of forks	12	6.06 m
Length of frame	114	4.53 m
Wheelbase	у	2.43 mm
Ground clearance	m4	0.37 mm
Counterweight offset (turret at 90°)	a7	2.50 m
Tilt-up angle	a4	10 °
Tilt-down angle	a5	107 °
Overall length at stabilisers	112	4.41 m
External turning radius (over tyres)	Wa1	3.60 m
Overall width	b1	2.45 m
Overall width with stabilisers extended	b7	4.01 m
Overall cab width	b4	0.96 m
Overall height	h17	3.04 m
Ground clearance under front tires on stabilizers	m5	0.18 m

# MRT 1845 115 - Load chart

### Machine on tyres with forks Metric

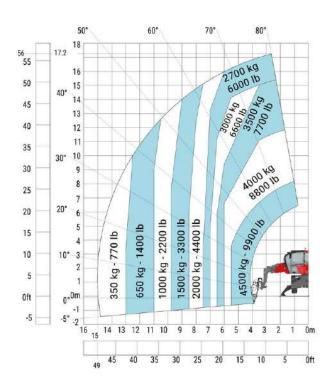


# Machine on lowered stabilisers with forks Metric

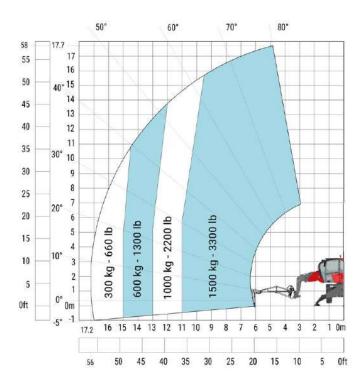


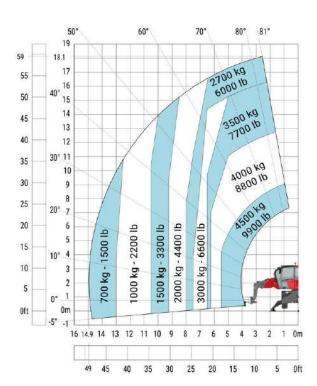
#### Machine on lowered stabilisers with winch 5000 kg Metric

#### Machine on lowered stabilisers with hook 5000 kg (Metric)

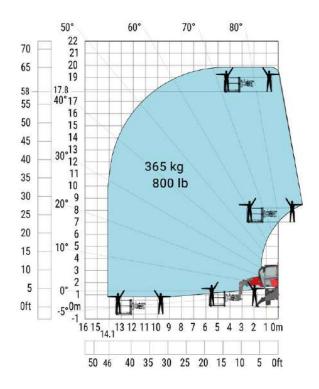


Machine on lowered stabilisers with 1500 kg jib with winch (Metric)

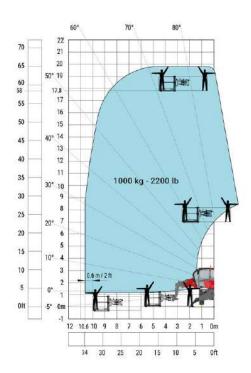




#### Machine on lowered stabilisers with 365 kg platform Metric



# Machine on lowered stabilisers with 1000 kg platform Metric







Siège Social 430 rue de l'Aubinière - 44150 Ancenis Cedex - France Tel: +33(0)2 40 09 10 11 - Fax: +33 (0)2 40 09 10 97 www.manitou.com



This brochure describes versions and configuration options for Manitou products which may be fitted with different equipment. The equipment described in this brochure may be standard, optional or not available depending on version. Manitou reserves the right to change the specifications shown and described at any time and without prior warning. The manufacturer is not liable for the specifications given. For more information, contact your Manitou dealer. Non-contractual document. Product descriptions may differ from actual products. List of specifications is not comprehensive. The logos and visual identity of the company are the property of Manitou and may not be used without authorisation. All rights reserved. The photos and diagrams contained in thisbrochure are provided for information only.

MANITOU BF SA - Limited company with board of directors - Share capital: 39,668,399 euros - 857 802 508 RCS Nantes